# nicorette

transdermal patch

### What should you know about

invisi 25ma invisi 15mg

Step 3

invisi 10ma

Please read this leaflet carefully before you start using this medicine. It provides useful information on how to use safely. Keep the leaflet, you might need it again.

If you think you are having side-effects, have any questions or are not sure about anything please ask your doctor, nurse or pharmacist.

#### 1 What this medicine is for

Nicorette invisi patch is a nicotine replacement therapy (NRT). It is used to relieve and for prevent withdrawal symptoms and reduce the cravings you get when you try to stop smoking or when cutting down the number of cigarettes you smoke.

Ideally you should always aim to stop smoking. You can use nicorette invisi patch to achieve this by using it to completely replace all your cigarettes.

However, nicorette invisi patch can also be used in other ways.

if you feel unable to stop smoking completely, or wish to increase the time to your next cigarette with the intention

- of cutting down the number of cigarettes you smoke at those times when you can't or do not want to smoke. For
  - where you don't want to smoke and avoid harm to others e.g. children or family
  - for prolonged periods (greater than 16 hours) where smoking cigarettes is not allowed e.g aeroplanes, work, social occasions

It may also help increase your motivation to guit.

When making a guit attempt a behavioural support programme will increase your chances of success. Details of Nicorette ActiveStop are at the end of this leaflet.

Nicorette® invisi 25mg patch: Each patch releases 25 milliarams of nicotine, the active ingredient, over 16 hours.

Nicorette® invisi 15mg patch: Each patch releases 15 milliarams of nicotine, the active ingredient, over 16 hours.

Nicorette® invisi 10mg patch: Each patch releases 10 milligrams of nicotine, the active ingredient, over 16 hours. NRT may benefit smokers who want to quit, by

#### What does Nicorette Invisi Patch do?

When you stop smoking or cut down the number of cigarettes you smoke, your body misses the nicotine that you have been absorbing. You may experience unpleasant feelings and a strong desire to smoke (craving). This indicates that you were dependent on nicotine.

When you apply a nicorette invisi patch to the skin nicotine is released and passes into your body through the skin. The nicotine released is sufficient to relieve the unpleasant nicotine withdrawal symptoms. It will also help to stop your craving to smoke, but will not give you the "buzz" you ge from smoking a cigarette.

## Benefits you can get from using NRT instead of

For the best effect, ensure that you use nicorette invisi patch correctly - see "How to Use Nicorette Invisi Patch."

The benefits of stopping smoking far outweigh any potential risk from using nicotine from NRT. It is the toxins in cigarette smoke such as tar, lead, cvanide and ammonia that cause smoking related disease and death, not the nicotine.

- You may think that smoking helps relieve feelings of hospital, using NRT is better than continuing to smoke. anxiety and stress, but it does not deal with the cause of the stress and leads to a number of serious diseases. In addition, the feeling of relaxation after smoking is temporary. with withdrawal symptoms and cravings soon returning. Nicotine replacement therapy can **help relieve** told you this. nicotine withdrawal symptoms such as irritability, low mood, anxiety, restlessness and **cravings** when used in place of cigarettes.
- helping to **control weight gain** that may be experienced when trying to stop smoking.

Use of NRT is safer than smoking tobacco but as soon as you are ready, you should aim to stop smoking completely.

## Before using this medicine

- Do not use Nicorette Invisi Patch:
- **if you have an allergy** to nicotine or any of the other
- If you are a child under 12 years of age.

#### A Talk to your doctor, nurse or pharmacist... A If you are pregnant or breast-feeding

- If you are pregnant or breast-feeding you may If you are pregnant: be able to use nicotine replacement therapy (NRT) Firstly, you should try to give up smoking without to help you give up smoking but you should try to give NRT. Stopping completely is by far the best up without it. See "If you are pregnant or breastfeeding option. The earlier and quicker you do this the better it is for you and your baby.
- if you are in hospital because of heart disease Secondly, if you can't manage this, you can use (including heart attack, disorders of heart rate or rhythm, NRT as a safer alternative to smoking as the risks to your baby are far less than smoking, however you In other heart conditions not requiring you to be in
- if you have liver or kidney disease.

or pharmacist.

- Products that are used intermittently may be preferable to if you have an overactive thyroid gland or have nicotine patches. However, patches may be more suitable if you a phaeochromocytoma (a tumour of the adrenal gland have nausea or sickness. If you do use patches take them of that can affect blood pressure) - your doctor will have before going to bed at night.
- if vou have diabetes monitor your blood sugar levels more often when starting to use nicorette invisi patch as you may find your insulin or medication
- if you have a skin disorder such as psoriasis eczema or hives (urticaria) covering a large area of your
- if you are taking any other medicines such as theophylline, clozapine or ropinirole, Stopping smoking or cutting down may require the dose of these medicines to be adjusted.
- ➤ If any of these applies, talk to your doctor, nurse less harmful than the second-hand smoke they would inhale if you smoked. Tobacco smoke produces breathing and other problems in babies and children.

## How and when to use this medicine

#### How to use Nicorette Invisi Patch Follow the instructions below.

#### Choosing where to apply the patch Before applying your nicorette invisi patch, choose a completely clean, dry area of hairless skin on the front

- or side of the chest, upper arm or hip. Avoid placing the patch onto any area of skin that is
- red, cut or irritated.
- Do not apply oil or talcum powder to the skin before should talk to your doctor, nurse or pharmacist for advice. putting on the patch as this may prevent it from sticking
  - It is important that you do not use the same area on two consecutive days to help avoid irritating that site.

How to apply the patch

Each nicorette invisi patch

sachet which can be opened

comes in a child resistant

by cutting along the edge

Remove the patch from its

with a pair of scissors.

## If you are breast-feeding:

- Wash your hands before Firstly, you should try to give up smoking without applying the patch.
- 2) Secondly, if you can't manage this you are best to use NRT products that are taken intermittently (not patches), however you should talk to your doctor, nurse or pharmacist for advice. Breast-feed just before you use nicorette invisi patch to ensure that the baby gets the smallest amount of nicotine possible.
- If you do need to use NRT to help you guit, the amount of sachet and then peel one part nicotine that the baby may receive is considerably smaller and of the silvery aluminium backing away. Avoid touching the sticky surface of the patch with your fingers.

#### Carefully apply the sticky part of the patch to the chosen area of skin and then peel off the remaining half of the silvery aluminium backing foil.

- Press the patch firmly onto the skin with your palm or finger tips.
- Run your fingers around the edge to ensure it sticks firmly.

## Removing and disposing of the patch

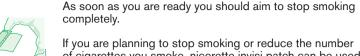
- The patch should be removed before you go to bed as nicorette invisi patch is not designed to be worn when you go to sleep at night or for more than 16 hours each day.
- After removal, the patch should be folded in half, sticky side inwards and placed inside the opened sachet or a piece of aluminium foil
- The patch should then be disposed of carefully in the household rubbish, out of reach of children and animals.

#### When to use Nicorette Invisi Patch

If you are able to stop smoking immediately you should use invisi patch, when needed, in place of cigarettes b following the dosing instructions detailed under section "Stopping Immediately".

also help you to become more motivated to stop smoking.

If you are unable to stop smoking or do not feel ready to quit at this time, you should replace as many cigarettes as possible with the invisi patch. There are toxins in cigarettes that can cause harm to your body. Nicorette invisi patch provides a safer alternative to smoking, for both you and those around you. Reducing the amount of cigarettes may



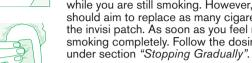
If you are planning to stop smoking or reduce the number of cigarettes you smoke, nicorette invisi patch can be used while you are still smoking. However, during this time, you should aim to replace as many cigarettes as possible with the invisi patch. As soon as you feel ready you should stop smoking completely. Follow the dosing instructions detailed

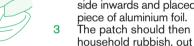
You can also use the invisi patch on those occasions when vou can't or don't want to smoke e.g. long haul flights, social situations, or when at work, However, in smoke free areas such as pub. work breaks, public transport, car journeys etc., an alternative flexible Nicorette product (e.g Gum. Inhalator) would be more suitable. Follow the dosing instructions detailed under section "Temporary Abstinence".

When making a guit attempt behavioural therapy, advice and support will normally improve the success rate. If you have guit smoking and want to stop using the invisi patch but are finding this difficult you should contact your doctor, nurse or pharmacist for advice.

Below is the dosage information for nicorette invisi patch. This shows the number of patches you should be using. when you should use them and where applicable the maximum amount of time you should be using Nicotine Replacement Therapy (NŘT) for.

Please read this information carefully and then go to the "How to stop smoking your choice" section which shows you how to give up.









- Depending on where you are in your treatment programme, the strength of the patch that you are using may differ. See the "How to stop smoking your choice" for more information.
- However all patches are used and applied in the same way.

## How to stop smoking - your choice

Because smoking is an addiction you may find it difficult give up. From time to time you may still have strong urges to smoke but if you follow these recommendations, you have a good chance of quitting.

If you find it hard to stop smoking using nicorette invisi patch, you are worried that you will start smoking again without it, or you find it difficult to reduce the number of patches you are using, talk to your doctor, nurse or pharmacist.

## **1** Children under 12 years

Do not give this product to children under 12 years.

## Adults and Children aged 12 years and over

Dose

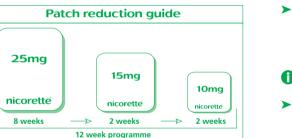
- Apply one new patch (of appropriate strength) to the skin when you wake up (usually in the morning).
- Remove 16 hours later which is usually at bed time.
- Do not use more than one patch at a time.
- If you lose a patch whilst swimming, bathing or showering you can replace it with another patch.
- Dispose of the patches carefully after you have removed ensuring they are out of the reach of children and pets.

## **1** Stopping Immediately

The idea is to stop smoking immediately and use the patch to relieve the cravings to smoke. After achieving this you then slowly reduce the amount of nicotine that you are getting by switching to lower strength patches. You then stop using the patches. You should aim to do this within 12 weeks (3 months).

## Adults and Children aged 12 years and over

The following diagram shows the basic step by step process Make sure that you read the instructions for each step in the information which follows.



For best results, most smokers are recommended to start or 25 mg patch (Step 1) and Lighter smokers (i.e. those who smoke less than 10 cigarettes per day) are recommended to start at Step 2 (15 mg) for 8 weeks and decrease the dose to 10 mg for the final 4 weeks.

**Step 1:** Begin treatment with the highest strength nicorette invisi 25 mg patch the day after you stop smoking completely. Use a new nicorette invisi 25 mg patch each day for eight weeks.

- **Step 2:** If you are successful and avoid smoking during this eight week period, you should then begin to reduce the amount of nicotine you are getting by switching to a lower strength patch.
- Now use the nicorette invisi 15 mg patch each day for two weeks
- **Step 3:** If you are successful and avoid smoking over this two week period then switch from the nicorette invisi 15 mg patch to the nicorette invisi 10 mg patch each day for a further two weeks.
- You might feel a sudden craving to smoke long after you have given up smoking and stopped using nicorette invisi patch. Remember vou can use nicotine replacement therapy again if this should happen.
- If you experience excessive side-effects or are a weeks of treatment.
- When using the highest strength 25 mg patch, if you experience excessive side-effects which do not disappear after a few days of use, you should move to the medium strength 15 mg patch and use it for the remainder of the 8 weeks. You should then reduce to the low strength 10mg patch and use it for the remaining 4 weeks of the treatment programme.
- If you are a lighter smoker (less than 10 cigarettes per day), you should start on the medium strength 15 mg patch and use it for 8 weeks and then step down to the lower strength 10 mg patch for the last 4 weeks of treatment.

## A Stopping Gradually

Nicorette invisi patch can be used whilst you are still smoking The idea is to start by gradually replacing some of your cigarettes you smoke whilst using the invisi patch. After achieving this you should aim to give up cigarettes complete whilst using the patch. Finally, you should stop using the with vou.

For best results, you should ideally start on 25 mg patch (Step 1). Slowly reduce the amount of nicotine that you are getting by switching to 15 mg (Step 2) as soon as the number of cigarettes you smoke is less than 10 cigarettes per day, until you have given up patches completely

Lighter smokers (i.e. those who smoke less than 10 cigarettes per day) are recommended to start at Step 2 (15 mg). When trying to stop smoking, you are recommended to continue on 15 mg (Step 2) for 8 weeks and then step down to the lower strength 10 mg (Step 3) for the last 4

## Temporary Abstinence

A patch should be applied in those situations when you are unable to smoke e.g long haul flights, social situations or when

For best results, you should use 25 mg patch (Step 1). However, lighter smokers (i.e. those who smoke less than 10 cigarettes per day) are recommended to use Step 2 (15 mg).

## If you have used Nicorette Invisi Patch too much

If you have used more than the recommended dosage of nicorette invisi patch, left the patch on for too long or have smoked whilst using nicorette invisi patch, you may experience nausea, salivation, pain in your abdomen,

diarrhoea, sweating, headache, dizziness, hearing disturbance or weakness.

If you do get any of these effects contact a doctor or your nearest hospital Accident and Emergency **department immediately.** Take this leaflet and the pack

### If a child uses an invisi patch

> Contact a doctor or your nearest hospital Accident and Emergency department immediately if a child under 12 years uses chews, sucks or swallows this medicine Take this leaflet and the pack with you.

Nicotine inhalation or ingestion by a child may result in severe poisoning. When you use the nicorette invisi patch for the first time i

#### 4 Possible side-effects

Like all medicines, nicorette invisi patch can have side-effects As many of the effects are due to nicotine, they can also occur when nicotine is obtained by smoking.

## Effects related to stopping smoking (nicotine

You may experience unwanted effects because by stopping smoking you have reduced the amount of nicotine you are taking. You may also experience these effects if you under use nicorette invisi patch before you are ready to reduce vour nicotine intake

## These effects include:

irritability or aggression feeling low anxiety

restlessness

poor concentration

- increased appetite or weight gain
- urges to smoke (craving)
- night time awakening or sleep disturbance lowering of heart rate

### Effects of too much nicotine

You may also get these effects if you are not used to inhaling tobacco smoke.

## These effects include:

- feeling faint
- feeling sick (nausea)
- headache

#### Side-effects of Nicorette Invisi Patch

may cause a mild skin reaction. This is usually redness of itching of the skin where the patch has been. This will usually disappear after a few days. Rarely the reaction may persist or if there is a more severe skin reaction, you should stop using the patches and consult a doctor, nurse or pharmacist.

### Very common side-effects

(more than 1 in every 10 people are affected)

itching – this usually disappears within a few days

#### Common side-effects:

(less than 1 in every 10 people are affected) headache

- dizziness
- stomach discomfort
- feeling sick (nausea)
- sickness (vomiting)
- redness of the skin this usually disappears within a

few days

## Uncommon side-effects:

(less than 1 in every 100 people are affected)

- hives (urticaria)
- chest palpitations

## Very rare side-effects:

(less than 1 in 10,000 people are affected) abnormal beating of the heart

- If you notice these or any other unwanted effects not listed in this leaflet tell your doctor, nurse of nharmacist
- When you stop smoking you may also develop mouth ulcers. The reason why this happens is unknown.

## Storing and disposal

- Keep nicorette invisi patch out of the reach and sight of children and animals. Nicotine in high doses can be very dangerous and sometimes fatal in taken by small children.
- Do not store nicorette invisi patch above 25°C.
- Do not use nicorette invisi patch after the 'Use before' date shown on the carton or sachet.
- Dispose of nicorette invisi patch as directed by folding it in half and placing inside the empty sachet (or wrapping in a piece of aluminium foil) before throwing away. Always dispose of used nicorette invisi patches sensibly, away from the reach of children and animals.

## 6 Further information

## What's in this medicine?

The active ingredient is: Nicotine. Other ingredients are: medium chain triglycerides, basic butylated methacrylate copolymer, polyethylenterephthalate film (PET), acrylic adhesive solution, potassium hydroxide, croscarmellose sodium, aluminium acetylacetonate siliconised PET release liner with aluminised single side. printing inks.

## What the medicine looks like

Nicorette invisi patch is packed into individual sachets and supplied in packs of 2 (25 mg only), 7 or 14 patches. Not all pack sizes may be marketed.

#### Who makes Nicorette Invisi Patch?

The Product Licence holder is McNeil Products Ltd. Maidenhead, Berkshire, SL6 3UG, UK

The Manufacturer is

LTS Lohmann Therapie-Systeme AG. Lohmannstrasse 2. D-56626 Andernach, Germany,

#### Information about Nicorette ActiveStop

Nicorette ActiveStop is a personalised support programme which works with Nicorette to support you, with the aim of helping you give up smoking.

All you need is internet access.

Call 0800 244 838 for information.

